CALAVERAS TRANSIT

Monthly Operations Report

MV Transportation, Inc.

I. Project Manager's Summary

From: **Ken Graska, Calaveras Transit Interim General Manager**
MV Transportation, Inc.
750 Industrial Way - P. O. Box 1385
San Andreas, Ca 95249
Phone (209) 754-4450
Fax (209) 754-9086

To: **Calaveras County**
C/o Nathan Atherstone
Transit Manager, Public Works
891 Mountain Ranch Road
San Andreas, CA 95249

On time performance checks:
On time performance was checked throughout the month of January. On time percentage for service in December was 95%.

Trends:
Comparing Fixed Route Service ridership in December and January, we found there were 1,298 more passenger trips in January than December.

Route 1 had 1,544 passenger trips in December and 1,947 passenger trips in January. There was an increase of 403 passenger trips on Route 1 in January.

Route 2 had 669 passenger trips in December and 664 passenger trips in January. There was a decrease of 25 passenger trips on Route 2 in January.

Route 3 had 233 passenger trips in December and 300 passenger trips in January. There was an increase of 67 passenger trips on Route 3 in January.

Route 4 had 1,435 passenger trips in December and 2,096 passenger trips in January. There was an increase of 661 passenger trips on Route 4 in January.

Route 5 (Copperopolis) had 196 passenger trips in December and 232 passenger trips in January. There was an increase of 36 passenger trips on Route 5 in January.

Route 6 (Lodi) had 546 passenger trips in December and 613 passenger trips in January. There was an increase of 67 passenger trips on Route 6 in January.

The Bear Valley Ski Bus had 192 passenger trips in December and 261 passenger trips in January. There was a increase of 69 passenger trips on the Bear Valley Ski Bus in January.

Comments/Compliments/Complaints:
We received a compliment in January for a smooth ride and nice driver. The passenger rode from Copperopolis to Columbia college.

Safety and Training:
The Safety Meetings for the month of January were held on January 23rd. The topics of discussion included pre- and post-trip procedures, radio procedures, ADA regulations, uniform appearance, chaining procedures, and passenger boarding procedures.

There were no preventable or non-preventable incidents involving Calaveras Transit buses or employees during the month of January.

Overview:
We experienced our annual passenger increase as Columbia College returned into session. Most routes showed an increase in passenger counts.

The Bear Valley Ski bus continued in full operation with heavy snowfalls occurring at both high and low elevations.

Even with heavy snowfall, no routes were canceled during the month of January.

II. Billing Summary

P.O. Box 39000, Dept. 33135
San Francisco, CA 94139-3135

INVOICE

Customer

Number: 5901 Name: County of Calaveras
Address: 891 Mountain Ranch Rd.
City: San Andreas State: CA ZIP: 95249
Contact: Nathan Atherstone Transit and Transportation Planner

	2/5/2008
Terms	NET 30
Due Date	3/6/2008

Qty	Description		Account code	Unit Price	TOTAL
1	**Fixed Fee**	**January 2008**	4080	$21,056.67	$21,056.67
1306.11	**Variable**	**January 2008**	4080	$38.41	$50,167.69
1	**Fixed Fee**	**February Bus Lease**	4080	$1,150.00	$1,150.00
1220.00	**Variable**	**Bus Lease over mileage**	4080	$0.05	$61.00
	Subtotal				
49.12	**Bear Valley**		4080	$38.41	$1,886.70
	Subtotal				$74,322.05
2576.23	Hours Sub Total				
1	Progress Payment 15th of the Month		4080	($30,217.24)	-$30,217.24
				SubTotal	$44,104.81
				TOTAL	$44,104.81

30 Years Providing Freedom

III. Deposit Summary

Current Month Deposit Summary

Date	Collection Period	Tickets	DAR	Fixed Rt	Special	Total
1/3	1/1 - 1/2	$155.00		$222.00		$377.00
1/4	1/3	$1,202.00		$113.50		$1,315.50
1/8	1/4 - 1/7	$88.00		$480.50		$568.50
1/9	1/8	$32.00		$126.50		$158.50
1/11	1/9 - 1/10	$70.00		$277.00		$347.00
1/15	1/11 - 1/14	$144.00		$720.50		$864.50
1/16	1/15	$509.00		$157.00		$666.00
1/17	1/16	$30.00		$139.00		$169.00
1/18	1/17	$4.00		$164.50		$168.50
1/22	1/18 - 1/20	$45.00		$364.00		$409.00
1/23	1/22	$40.00		$144.00		$184.00
1/25	1/23 - 1/24	$20.00		$225.00		$245.00
1/28	1/25 - 1/27	$0.00		$614.50		$614.50
1/29	1/28	$952.00		$168.50		$1,120.50
1/30	1/29	$60.00		$140.50		$200.50
2/1	1/30 - 1/31	$64.00		$273.50		$337.50
		$3,415.00	$0.00	$4,330.50	$0.00	$7,745.50

Notes:

February 1st deposit for January vault count

Matches county deposit records?

IV. Current Month Operational Statistics

	Fixed Rt.	Lodi	Special	Bear Valley	BV Shuttle	Total
Ridership	5239	613	0	261	0	6,113
Vehicle Hours	1311.12	219.80	0.00	55.28	0.00	1,586.20
Vehicle Service Hours	1103.69	202.43	0.00	49.12	0.00	1,355.23
Operating Days	21	21	0	9	0	30
Vehicle Service Miles	29,017	6,384	0	1240	0	36,641

	Rt 1	Rt 2	Rt 3	Rt 4	Rt 5	Rt 6	All
Cash Regular	152	120	70	248	13	136	739
Cash Discount	453	140	81	886	111	184	1,855
Pass Regular	20	2	1	11	0	37	71
Pass Discount	155	131	52	141	5	57	541
Ticket Regular	116	54	43	66	11	40	330
Ticket Discount	210	98	9	235	34	50	636
Transfer	736	69	21	400	35	76	1,337
Promo	0	0	0	0	0	0	0
Free	81	9	16	92	20	28	246
Day Pass	24	41	7	17	3	5	97
Total Passenger #	1,947	664	300	2,096	232	613	5,852

V. Ridership Trends

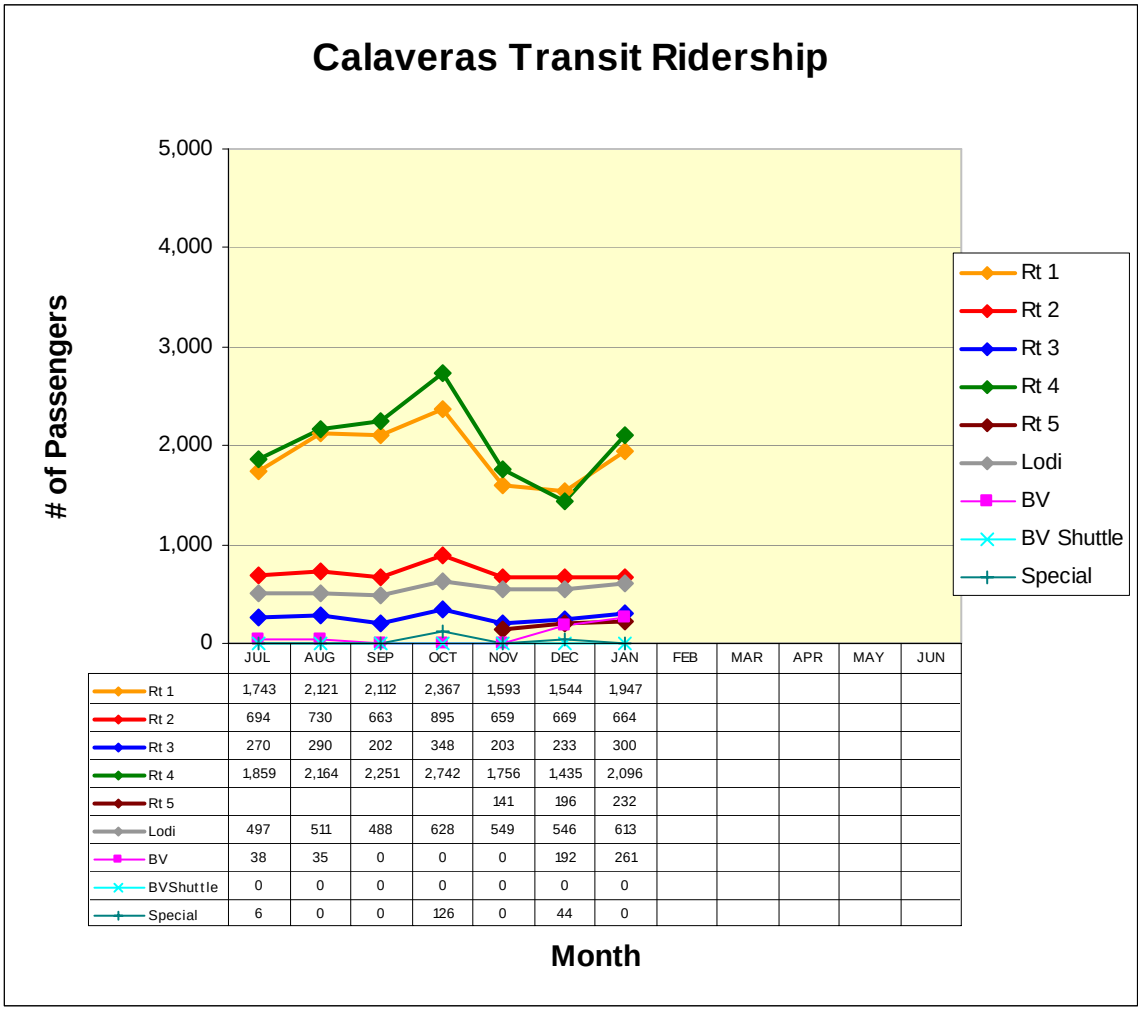

	JUL	AUG	SEP	OCT	NOV	DEC	JAN	FEB	MAR	APR	MAY	JUN
Rt 1	1,743	2,121	2,112	2,367	1,593	1,544	1,947					
Rt 2	694	730	663	895	659	669	664					
Rt 3	270	290	202	348	203	233	300					
Rt 4	1,859	2,164	2,251	2,742	1,756	1,435	2,096					
Rt 5					141	196	232					
Lodi	497	511	488	628	549	546	613					
BV	38	35	0	0	0	192	261					
BVShuttle	0	0	0	0	0	0	0					
Special	6	0	0	126	0	44	0					

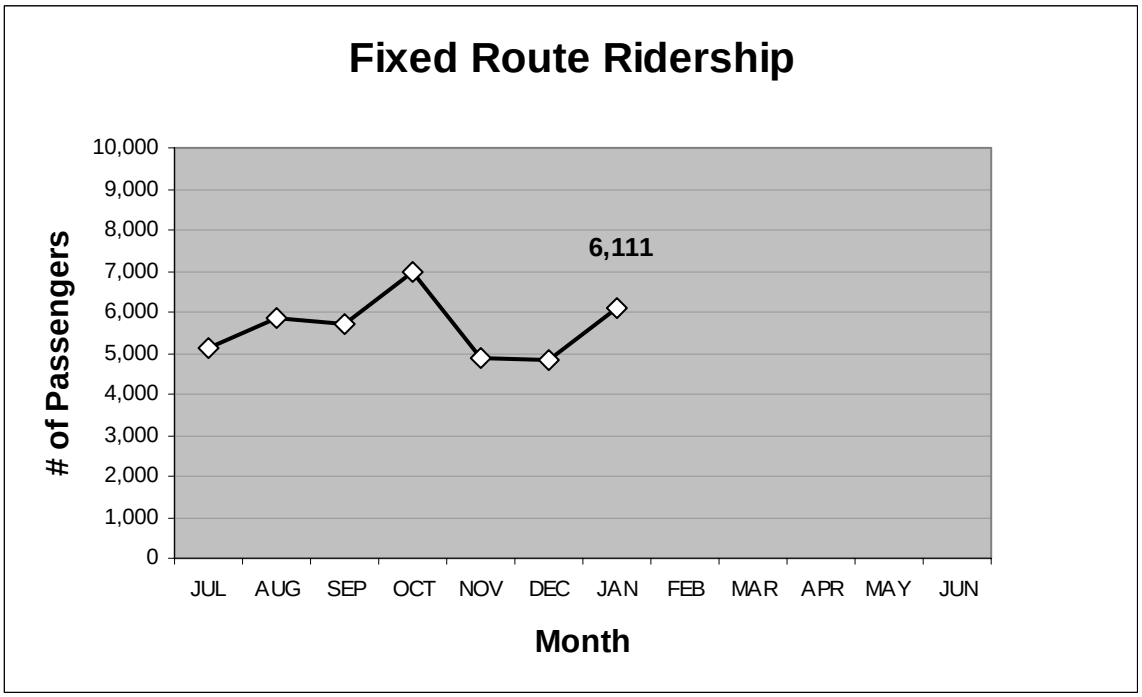

ROUTE 1a

Rancho Calaveras / Valley Springs / San Andreas

Route 1a(E)

(La Contenta to San Andreas*)

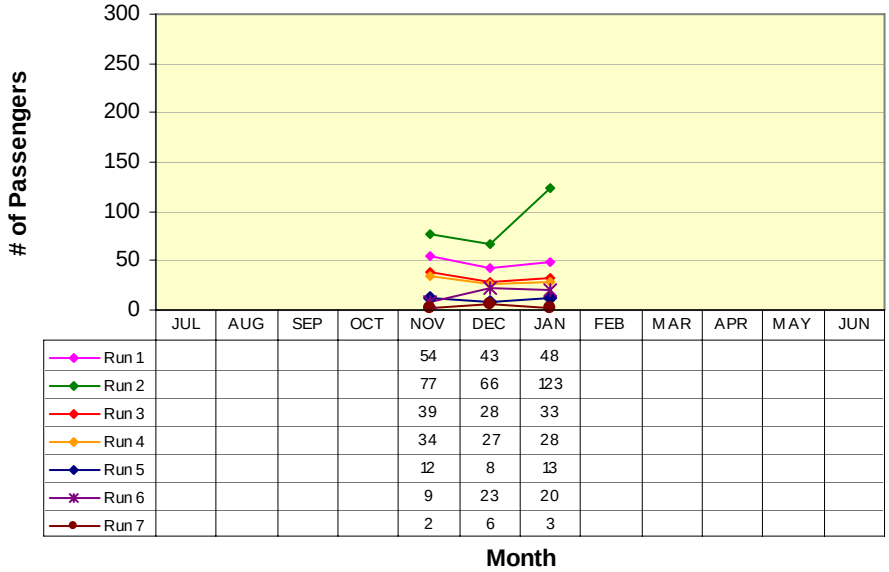

	JUL	AUG	SEP	OCT	NOV	DEC	JAN	FEB	MAR	APR	MAY	JUN
Run 1					54	43	48					
Run 2					77	66	123					
Run 3					39	28	33					
Run 4					34	27	28					
Run 5					12	8	13					
Run 6					9	23	20					
Run 7					2	6	3					

RUN 1:
La Contenta 6:30am
Govt Center 6:55am

RUN 2:
Valley Oak Center 8:35am
Govt Center 9:00am

RUN 3:
La Contenta 11:45am
Govt Center 12:20pm

RUN 4:
La Contenta 1:35pm
Govt Center 2:00pm

RUN 5:
La Contenta 3:15pm
Govt Center 3:40pm

RUN 6:
La Contenta 4:45pm
Govt Center 5:10pm

RUN 7:
La Contenta 6:25pm
Govt Center 6:50pm

**Does not include Lodi Service runs*

Route 1a(W)

(Government Center to La Contenta*)

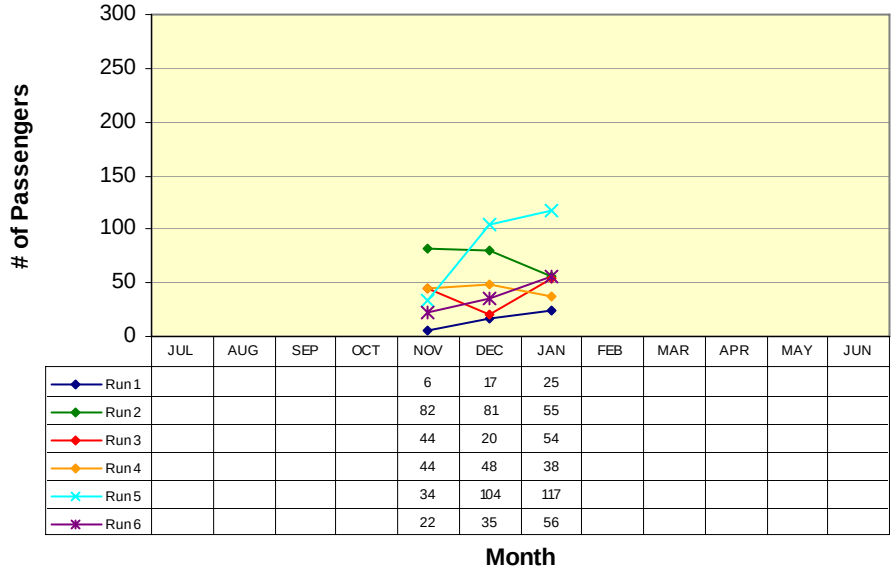

	JUL	AUG	SEP	OCT	NOV	DEC	JAN	FEB	MAR	APR	MAY	JUN
Run 1					6	17	25					
Run 2					82	81	55					
Run 3					44	20	54					
Run 4					44	48	38					
Run 5					34	104	117					
Run 6					22	35	56					

RUN 1:
Govt Center 8:00am
La Contenta 8:25am

RUN 2:
Govt Center 11:20am
La Contenta 11:45am

RUN 3:
Govt Center 1:05pm
La Contenta 1:30pm

RUN 4:
Govt Center 2:50pm
La Contenta 3:15pm

RUN 5:
Govt Center 4:20pm
La Contenta 4:45pm

RUN 6:
Govt Center 5:55pm
La Contenta 6:25pm

** Does not include Lodi Service runs*

ROUTE 1b

San Andreas / Angels Camp

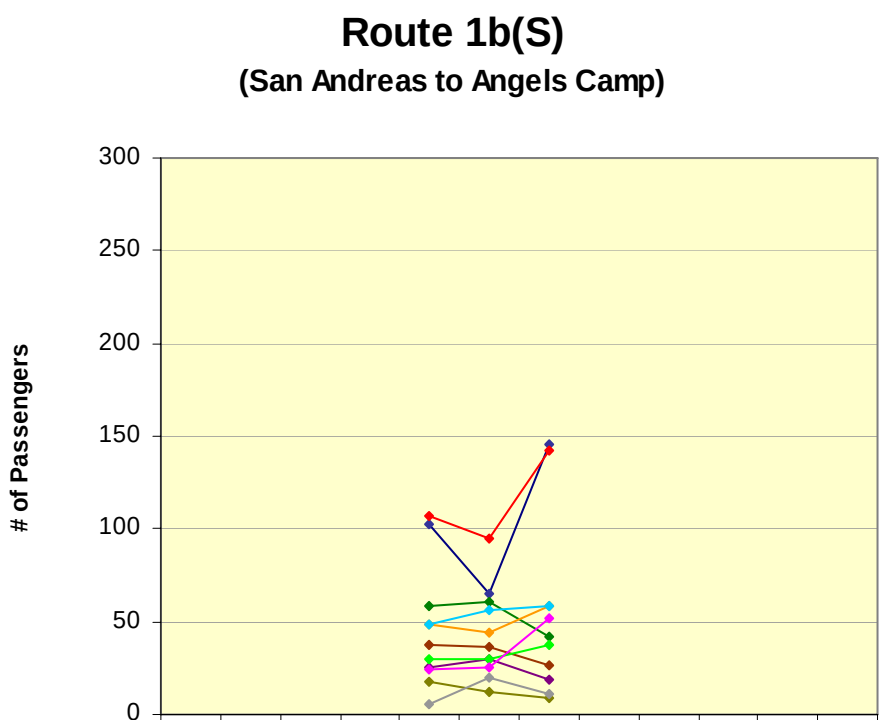

	JUL	AUG	SEP	OCT	NOV	DEC	JAN	FEB	MAR	APR	MAY	JUN
Run 1					103	65	146					
Run 2					58	61	42					
Run 3					107	95	142					
Run 4					48	44	59					
Run 5					25	30	19					
Run 6					37	36	27					
Run 7					49	56	58					
Run 8					30	30	37					
Run 9					24	25	52					
Run 10					18	12	9					
Run 11					6	20	11					

Month

RUN 1:	
Govt Center	6:55am
Save Mart	7:15am
RUN 2:	
Govt Center	7:55am
Save Mart	8:20am
RUN 3:	
Govt Center	9:00am
Save Mart	9:20am
RUN 4:	
Govt Center	11:38am
Save Mart	11:55am
RUN 5:	
Govt Center	12:15pm
Save Mart	12:35pm
RUN 6:	
Govt Center	2:00pm
Save Mart	2:20pm
RUN 7:	
Govt Center	2:40pm
Save Mart	3:00pm
RUN 8:	
Govt Center	3:40pm
Save Mart	4:00pm
RUN 9:	
Govt Center	5:10pm
Save Mart	5:30pm
RUN 10:	
Govt Center	6:50pm
Save Mart	7:10pm
RUN 11:	
Govt Center	7:40pm
Save Mart	8:00pm

ROUTE 1b

San Andreas / Angels Camp

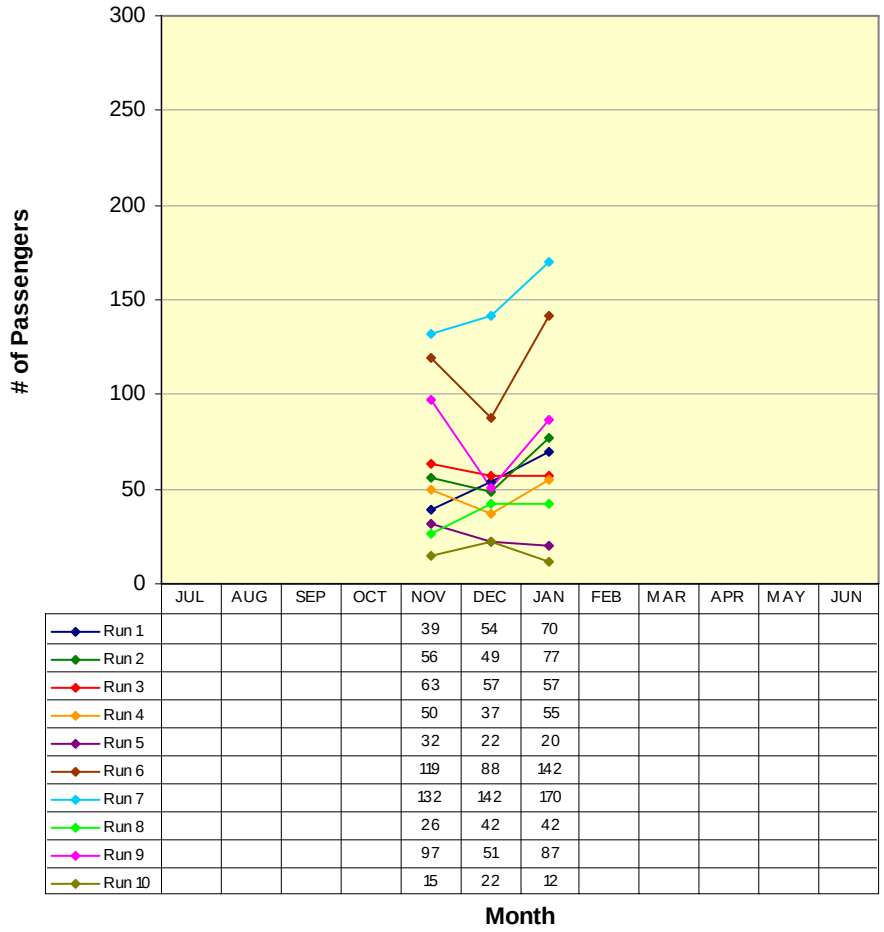

	JUL	AUG	SEP	OCT	NOV	DEC	JAN	FEB	MAR	APR	MAY	JUN
Run 1					39	54	70					
Run 2					56	49	77					
Run 3					63	57	57					
Run 4					50	37	55					
Run 5					32	22	20					
Run 6					119	88	142					
Run 7					132	142	170					
Run 8					26	42	42					
Run 9					97	51	87					
Run 10					15	22	12					

RUN 1:	
Save Mart	7:20am
Govt Center	7:55am
RUN 2:	
Save Mart	8:35am
Govt Center	9:00am
RUN 3:	
Save Mart	11:00am
Govt Center	11:20am
RUN 4:	
Save Mart	12:00pm
Govt Center	12:20pm
RUN 5:	
Save Mart	12:45pm
Govt Center	1:05pm
RUN 6:	
Save Mart	2:30pm
Govt Center	2:50pm
RUN 7:	
Save Mart	4:00pm
Govt Center	4:20pm
RUN 8:	
Save Mart	4:50pm
Govt Center	5:10pm
RUN 9:	
Save Mart	5:35pm
Govt Center	5:55pm
RUN 10:	
Save Mart	7:10pm
Govt Center	7:30pm

ROUTE 2a

Railroad Flat / Mountain Ranch / San Andreas

Route 2a(W)

(Railroad Flat/Mtn Ranch to San Andreas*)

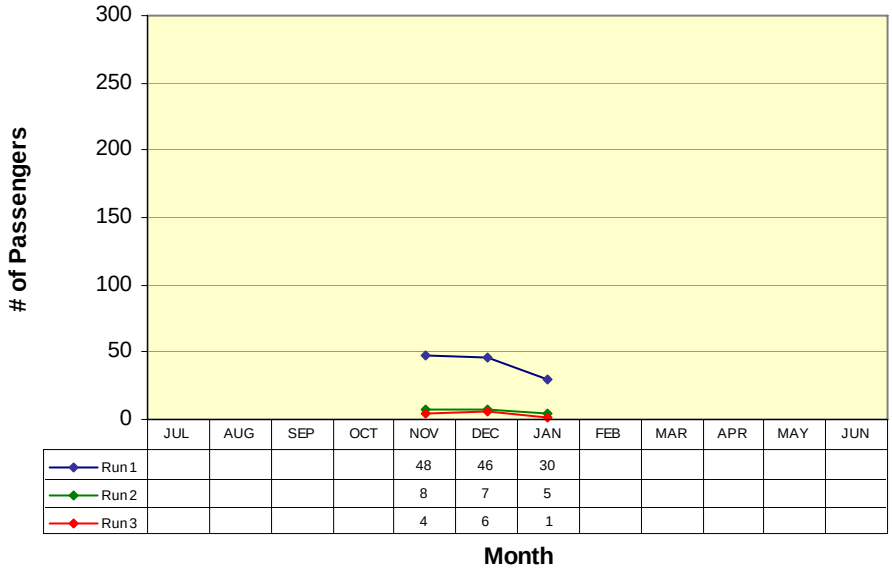

	JUL	AUG	SEP	OCT	NOV	DEC	JAN	FEB	MAR	APR	MAY	JUN
Run 1					48	46	30					
Run 2					8	7	5					
Run 3					4	6	1					

RUN 1:
Community Center 7:00am
Govt Center 7:40am

RUN 2:
Blunder Inn 9:10am
Govt Center 9:23am

RUN 3:
Community Center 6:15pm
Govt Center 6:45pm

**Not all runs begin in same location*

Route 2a(E)

(San Andreas to Mtn Ranch/Railroad Flat*)

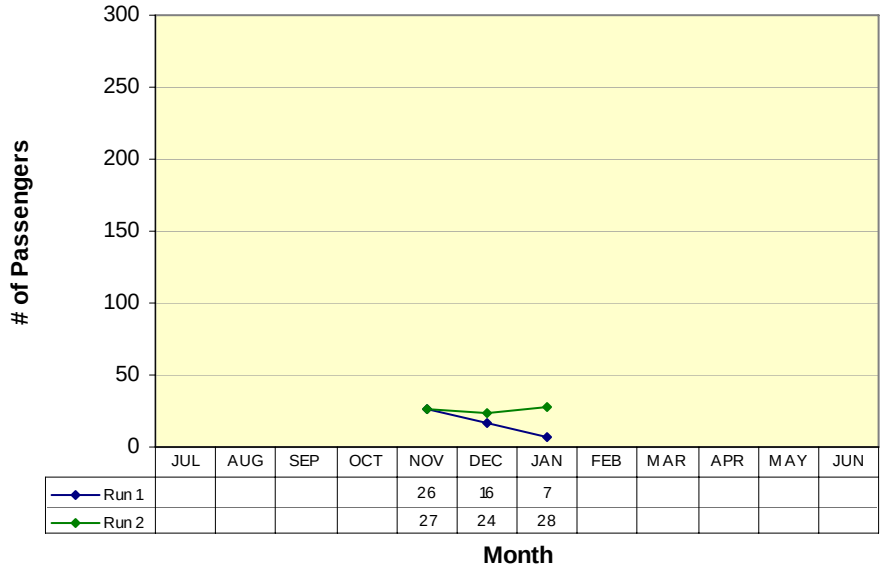

	JUL	AUG	SEP	OCT	NOV	DEC	JAN	FEB	MAR	APR	MAY	JUN
Run 1					26	16	7					
Run 2					27	24	28					

RUN 1:
Govt Center 8:48am
Blunder Inn 9:01am

RUN 2:
Govt Center 5:45pm
Community Hall 6:30pm

**Not all runs end in same location*

ROUTE 2b

San Andreas / Mokelumne Hill / Jackson

Route 2b(N)

(San Andreas to Jackson)

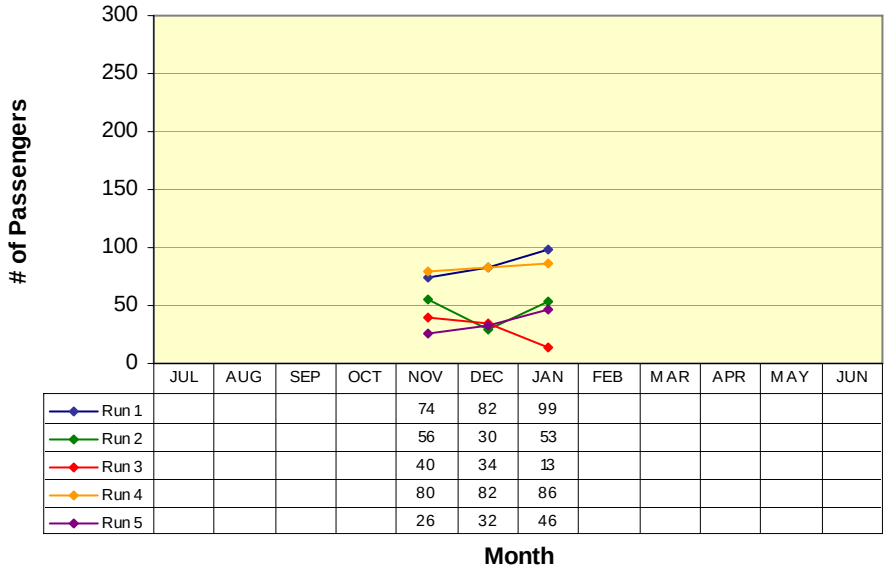

	JUL	AUG	SEP	OCT	NOV	DEC	JAN	FEB	MAR	APR	MAY	JUN
Run 1					74	82	99					
Run 2					56	30	53					
Run 3					40	34	13					
Run 4					80	82	86					
Run 5					26	32	46					

RUN 1:
Govt Center 7:40am
Raley's 8:13am

RUN 2:
Govt Center 9:23am
Raley's 9:53am

RUN 3:
Govt Center 11:00am
Raley's 11:33am

RUN 4:
Govt Center 1:30pm
Raley's 2:03pm

RUN 5:
Govt Center 4:10pm
Raley's 4:44pm

Route 2b(S)

(Jackson to San Andreas)

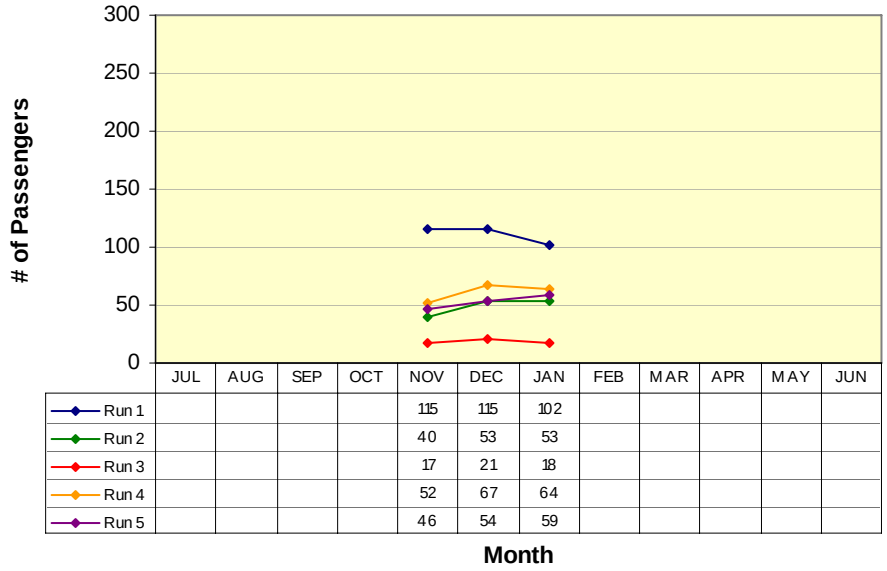

	JUL	AUG	SEP	OCT	NOV	DEC	JAN	FEB	MAR	APR	MAY	JUN
Run 1					115	115	102					
Run 2					40	53	53					
Run 3					17	21	18					
Run 4					52	67	64					
Run 5					46	54	59					

RUN 1:
Raley's 8:18am
Govt Center 8:48am

RUN 2:
Raley's 10:23am
Govt Center 10:53am

RUN 3:
Raley's 11:40am
Govt Center 12:10pm

RUN 4:
Raley's 2:07pm
Govt Center 2:37pm

RUN 5:
Raley's 5:07pm
Govt Center 5:45pm

ROUTE 3

West Point / Glencoe / Mokelumne Hill / San Andreas

Route 3(W)

(West Point to San Andreas)

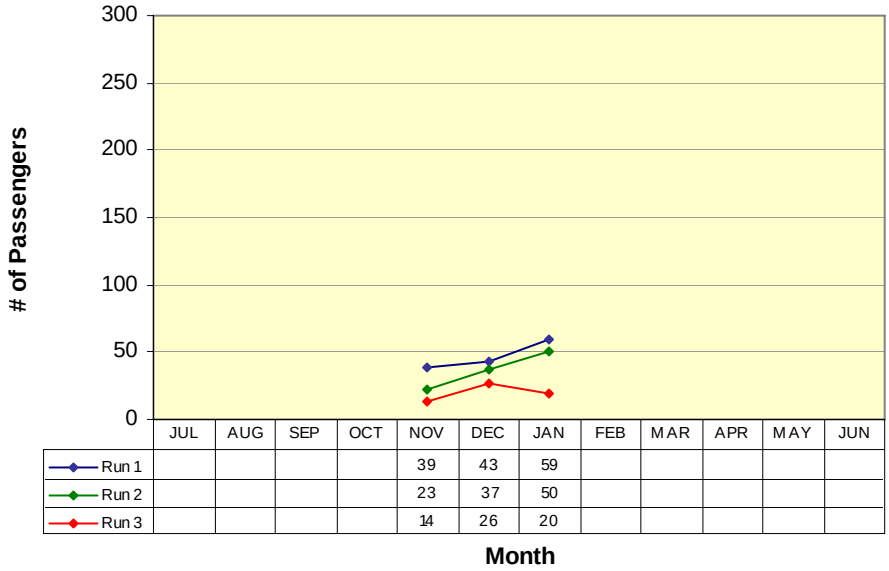

	JUL	AUG	SEP	OCT	NOV	DEC	JAN	FEB	MAR	APR	MAY	JUN
Run 1					39	43	59					
Run 2					23	37	50					
Run 3					14	26	20					

RUN 1:
Community Hall 6:50am
Govt Center 7:40am
RUN 2:
Community Hall 11:00am
Govt Center 11:50am
RUN 3:
Community Hall 4:00pm
Govt Center 4:50pm

Route 3(E)

(San Andreas to West Point)

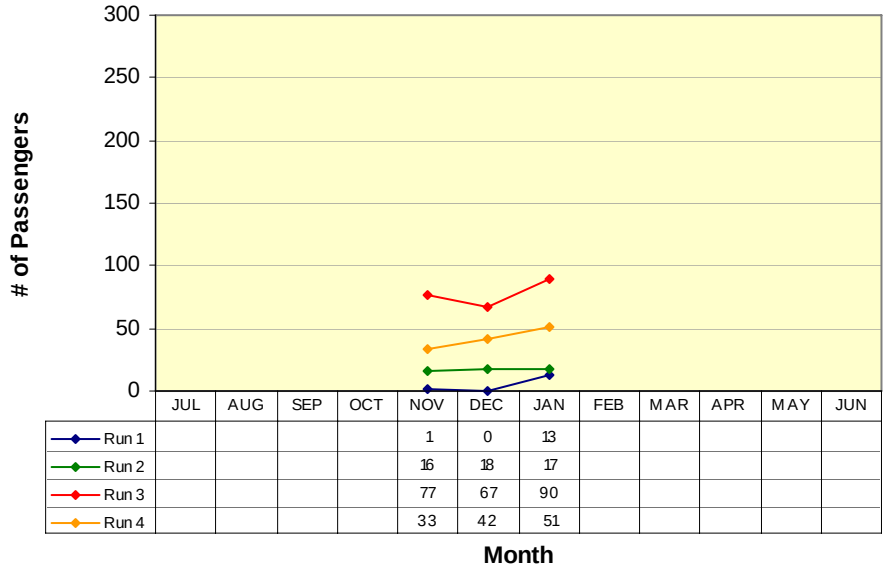

	JUL	AUG	SEP	OCT	NOV	DEC	JAN	FEB	MAR	APR	MAY	JUN
Run 1					1	0	13					
Run 2					16	18	17					
Run 3					77	67	90					
Run 4					33	42	51					

RUN 1:
Moke Hill STP 6:15am
Community Hall 6:50am
RUN 2:
Govt Center 10:00am
Community Hall 10:50am
RUN 3:
Govt Center 3:00pm
Community Hall 3:50pm
RUN 4:
Govt Center 5:20pm
Community Hall 6:10pm

ROUTE 4a

Arnold / Avery / Forest Meadows / Murphys / Angels Camp

Route 4a(W)

(Arnold to Angels Camp)

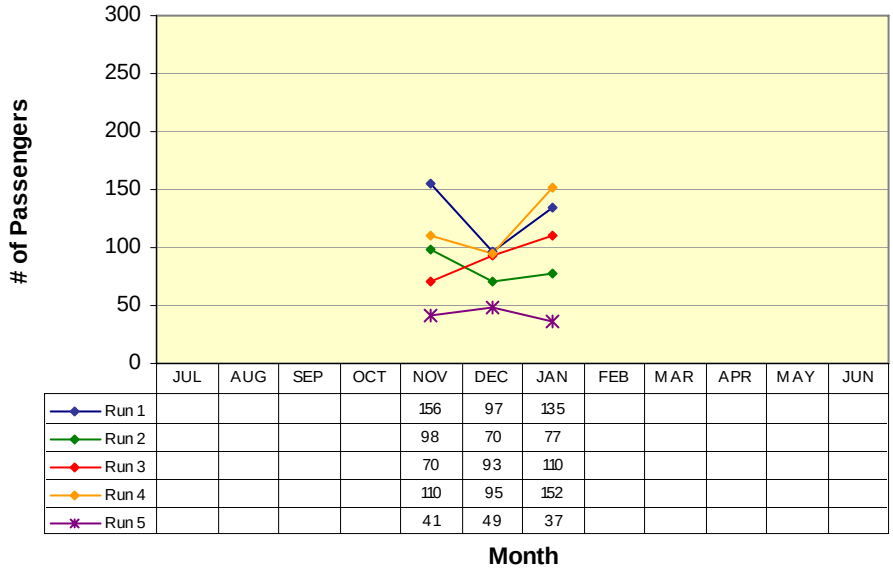

	JUL	AUG	SEP	OCT	NOV	DEC	JAN	FEB	MAR	APR	MAY	JUN
Run 1					156	97	135					
Run 2					98	70	77					
Run 3					70	93	110					
Run 4					110	95	152					
Run 5					41	49	37					

RUN 1:
Post Office 6:15am
Save Mart 7:15am

RUN 2:
Post Office 9:30am
Save Mart 10:10am

RUN 3:
Post Office 12:00pm
Save Mart 12:45pm

RUN 4:
Post Office 3:00pm
Save Mart 4:00pm

RUN 5:
Post Office 6:25pm
Save Mart 7:04pm

Route 4a(E)

(Angels Camp to Arnold)

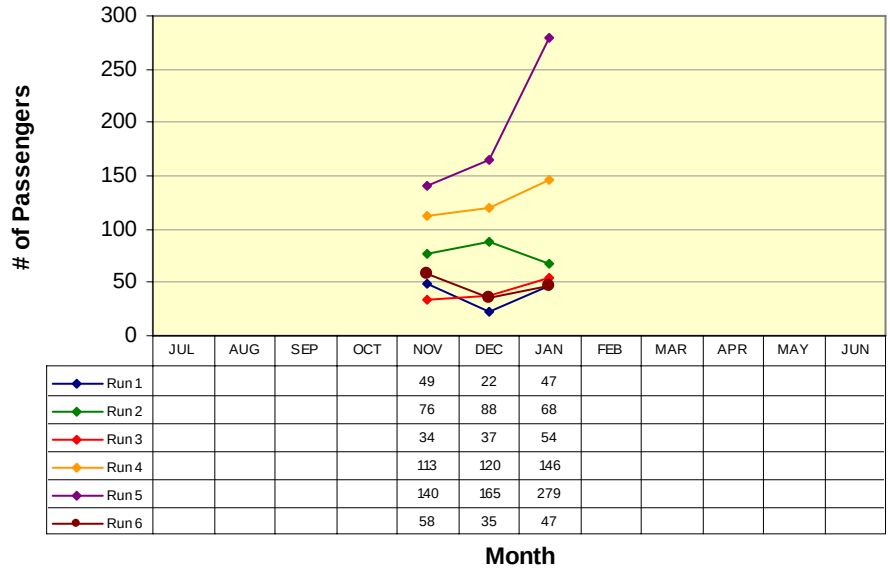

	JUL	AUG	SEP	OCT	NOV	DEC	JAN	FEB	MAR	APR	MAY	JUN
Run 1					49	22	47					
Run 2					76	88	68					
Run 3					34	37	54					
Run 4					113	120	146					
Run 5					140	165	279					
Run 6					58	35	47					

RUN 1:
Save Mart 5:44am
Post Office 6:15am

RUN 2:
Save Mart 8:35am
Post Office 9:15am

RUN 3:
Save Mart 11:00am
Post Office 11:40am

RUN 4:
Save Mart 2:20pm
Post Office 3:00pm

RUN 5:
Save Mart 5:35pm
Post Office 6:15pm

RUN 6:
Save Mart 9:47pm
Post Office 10:27pm

Route 4b

Angels Camp / Calaveras Center / Columbia College

Route 4b(N)

(Columbia College to Angels Camp)

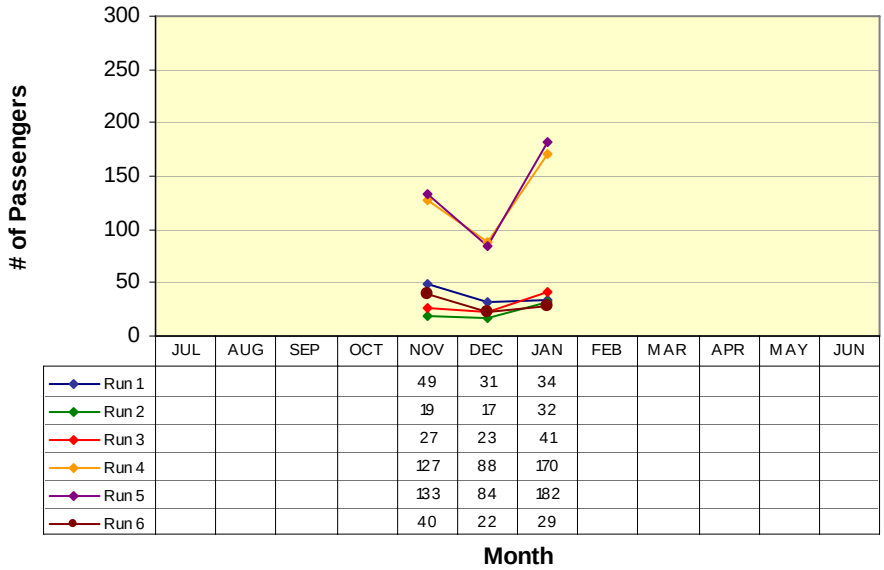

	JUL	AUG	SEP	OCT	NOV	DEC	JAN	FEB	MAR	APR	MAY	JUN
Run 1					49	31	34					
Run 2					19	17	32					
Run 3					27	23	41					
Run 4					127	88	170					
Run 5					133	84	182					
Run 6					40	22	29					

RUN 1:
Oak Pavilion 7:58am
Save Mart 8:35am

RUN 2:
Oak Pavilion 10:18am
Save Mart 11:00am

RUN 3:
Oak Pavilion 11:08am
Save Mart 12:00pm

RUN 4:
Oak Pavilion 1:40pm
Save Mart 2:20pm

RUN 5:
Oak Pavilion 5:00pm
Save Mart 5:35pm

RUN 6:
Oak Pavilion 9:10pm
Save Mart 9:47pm

Route 4b(S)

(Angels Camp to Columbia College)

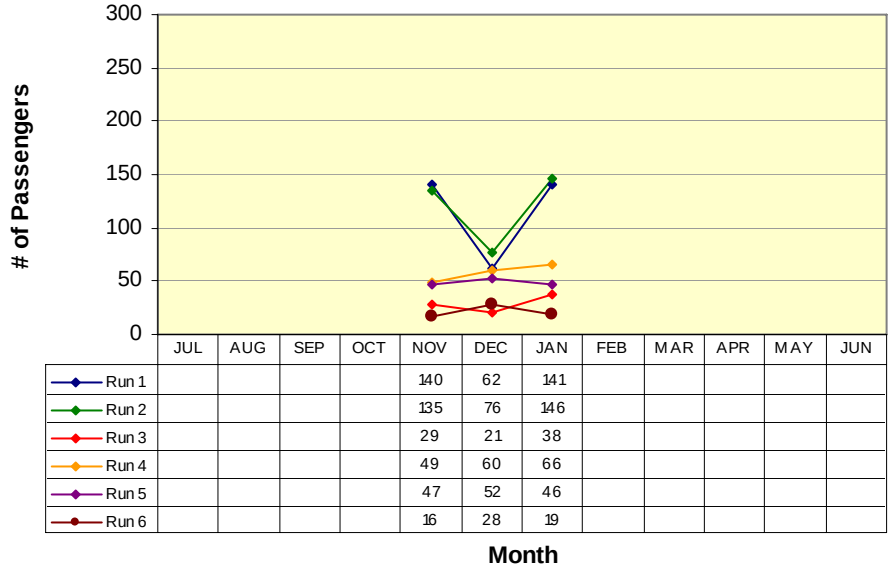

	JUL	AUG	SEP	OCT	NOV	DEC	JAN	FEB	MAR	APR	MAY	JUN
Run 1					140	62	141					
Run 2					135	76	146					
Run 3					29	21	38					
Run 4					49	60	66					
Run 5					47	52	46					
Run 6					16	28	19					

RUN 1:
Save Mart 7:15am
Oak Pavilion 7:50am

RUN 2:
Save Mart 9:30am
Oak Pavilion 10:10am

RUN 3:
Save Mart 10:10am
Oak Pavilion 10:52am

RUN 4:
Save Mart 12:45pm
Oak Pavilion 1:30pm

RUN 5:
Save Mart 4:00pm
Oak Pavilion 4:42pm

RUN 6:
Save Mart 8:20pm
Oak Pavilion 9:02pm

Route 5

Angels Camp / Copperopolis / Angels Camp

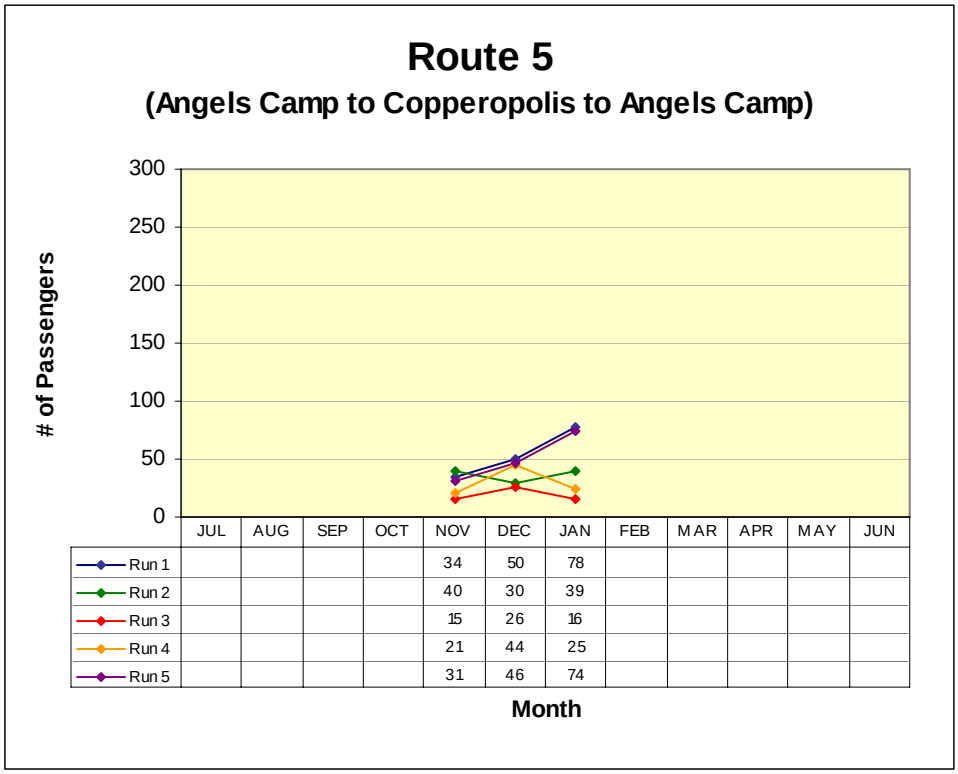

	JUL	AUG	SEP	OCT	NOV	DEC	JAN	FEB	MAR	APR	MAY	JUN
Run 1					34	50	78					
Run 2					40	30	39					
Run 3					15	26	16					
Run 4					21	44	25					
Run 5					31	46	74					

RUN 1:
Save Mart 6:15am
Save Mart 7:15am

RUN 2:
Save Mart 11:00am
Save Mart 12:00pm

RUN 3:
Save Mart 12:00pm
Save Mart 1:00pm

RUN 4:
Save Mart 3:00pm
Save Mart 4:00pm

RUN 5:
Save Mart 5:35pm
Save Mart 6:35pm

Route 6

San Andreas / Valley Springs / Wallace / Clements / Lockeford / Victor / Lodi

San Andreas to Lodi (W)

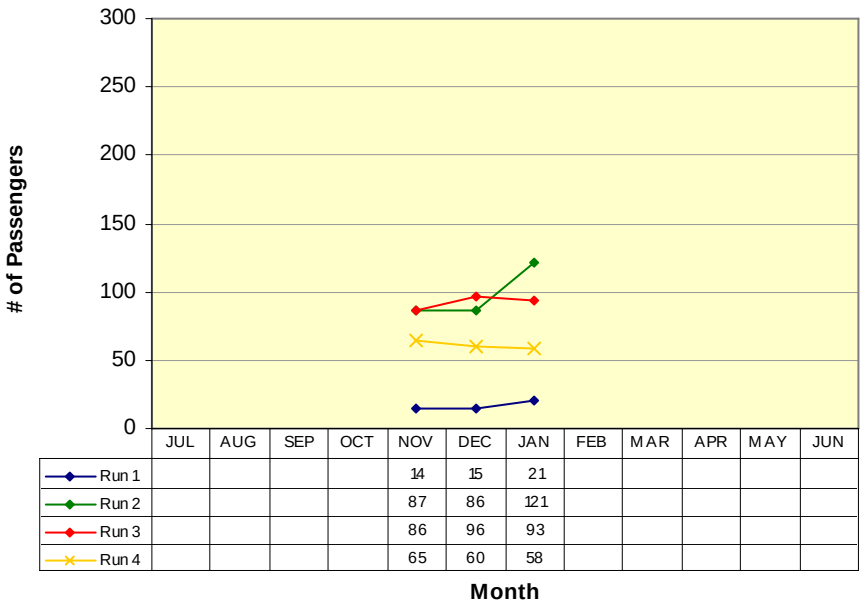

	JUL	AUG	SEP	OCT	NOV	DEC	JAN	FEB	MAR	APR	MAY	JUN
Run 1					14	15	21					
Run 2					87	86	121					
Run 3					86	96	93					
Run 4					65	60	58					

RUN 1:
Govt Center 5:50am
Lodi Station 6:45am

RUN 2:
Govt Center 9:05am
Lodi Station 10:15am

RUN 3:
Govt Center 12:20pm
Lodi Station 1:15pm

RUN 4:
Govt Center 5:10pm
Lodi Station 6:15pm

Lodi to San Andreas (E)

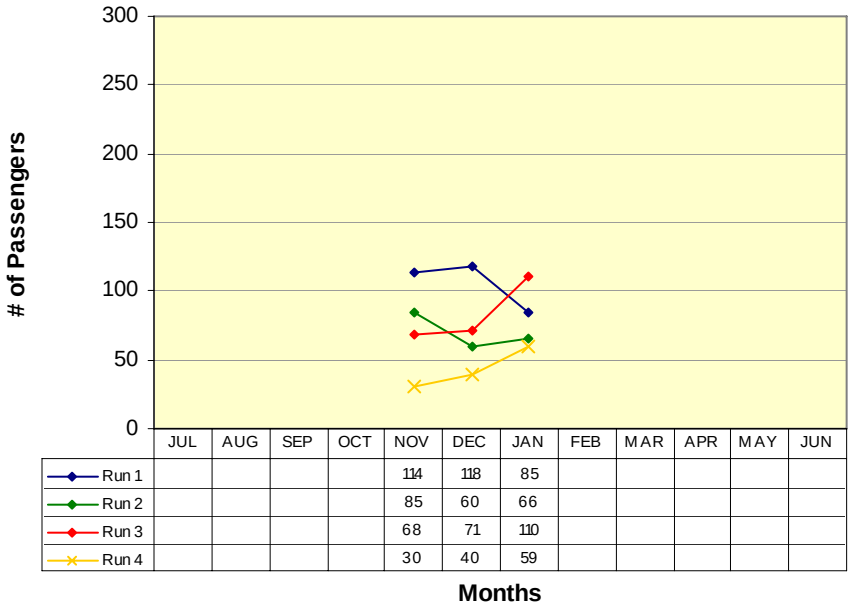

	JUL	AUG	SEP	OCT	NOV	DEC	JAN	FEB	MAR	APR	MAY	JUN
Run 1					114	118	85					
Run 2					85	60	66					
Run 3					68	71	110					
Run 4					30	40	59					

RUN 1:
Lodi Station 6:50am
Govt Center 7:55am

RUN 2:
Lodi Station 10:30am
Govt Center 11:38am

RUN 3:
Lodi Station 1:30pm
Govt Center 2:40pm

RUN 4:
Lodi Station 6:30pm
Govt Center 7:40pm

VI. Vehicles Report

Vehicle #	End Miles	Miles this Month	Miles YTD	Fuel Mileage	Breakdown Frequency	Repair Costs	Major Components Repaired / Replaced
Bus 48	351413	0	523	0.0	523		Head gasket seal
Bus 50	433390	4452	30670	9.9	21,956		
Bus 51	423776	1890	27273	9.3	0	Pending	Injectors
Bus 52	314651	4590	19080	7.1	4,713		
Bus 53	431093	0	0	0.0	0		Damaged beyond repair
Bus 54	268860	5034	38118	9.9	24,302		
Bus 55	250088	5925	33378	9.2	74,685		
Bus 56	176720	5653	30326	9.1	27,454		
Bus 57	204355	6579	39239	10.7	11,464		
Bus 442	200713	5057	28398	10.8	10,444		
Bus 1135	27229	4220	27229	8.4	27,229		

VII. Service Disruption Summary

DATE	SCHED. TIME	ROUTE	BUS #	LOCATION	REASON	MINUTES DELAYED
1/2	**13:05**	1	51	Govt Center	Deviations & flagdowns	25
1/2	**13:35**	1	51	La Contenta	Catching up from deviations	24
1/3	**6:15**	4	51	Arnold P.O.	Deviations & flagdowns	18
1/4	**6:15**	4	51	Arnold P.O.	Deviations & flagdowns	20
1/7	**6:15**	4	51	Arnold P.O.	Deviations & flagdowns	17
1/7	**12:45**	4	51	Save Mart	Deviations & flagdowns	17
1/7	**13:05**	1	51	Govt Center	Catching up from deviations	18
1/7	**13:35**	1	51	La Contenta	Catching up from deviations	19
1/7	**15:00**	4	50	Arnold P.O.	Had to turn back for passenger	25
1/8	**6:15**	4	50	Arnold P.O.	Deviations & flagdowns	29
1/8	**8:48**	2	55	Govt Center	Deviations & transfer	26
1/9	**6:15**	4	50	Arnold P.O.	Weather conditons	25
1/9	**7:15**	4	50	Save Mart	Catching up from weather	25
1/9	**7:58**	4	50	Columbia	Catching up from weather	18

VII. Service Disruption Summary

DATE	SCHED. TIME	ROUTE	BUS #	LOCATION	REASON	MINUTES DELAYED
1/10	**6:15**	4	50	Arnold P.O.	Weather conditions	17
1/11	**6:15**	4	51	Arnold P.O.	Weather conditions	18
1/11	**7:58**	4	51	Columbia	Bus broke down - had other bus cover route	32
1/17	**18:25**	4	57	Arnold P.O.	Wheelchair & deviations	20
1/22	**6:15**	4	50	Arnold P.O.	Weather conditions	75
1/22	**7:15**	4	50	Save Mart	Weather conditions	89
1/22	**18:25**	4	56	Arnold P.O.	Weather conditions	88
1/22	**20:20**	4	56	Save Mart	Weather conditions	88
1/22	**22:27**	4	56	Arnold P.O.	Weather conditions	53
1/22	**16:00**	3	54	West Point	Weather conditions	25
1/22	**17:20**	3	54	Govt Center	Weather conditions	24
1/23	**6:15**	4	50	Arnold P.O.	Weather conditions	68
1/23	**7:15**	4	50	Save Mart	Weather conditions	76
1/23	**11:40**	4	11:40	Arnold P.O.	Weather conditions	33

VII. Service Disruption Summary

DATE	SCHED. TIME	ROUTE	BUS #	LOCATION	REASON	MINUTES DELAYED
1/23	**12:45**	1	56	Save Mart	Weather conditions	25
1/23	**13:05**	1	56	Govt Center	Catching up from weather	24
1/23	**13:35**	1	56	La Contenta	Catching up from weather	29
1/23	**18:25**	4	57	Arnold P.O.	Weather conditions	60
1/23	**20:20**	4	57	Save Mart	Catching up from weather	27
1/23	**9:30**	4	57	Arnold P.O.	Weather conditions	68
1/23	**11:00**	4	57	Save Mart	Weather conditions	19
1/23	**8:48**	2	55	Govt Center	Deviations & weather	16
1/24	**6:15**	4	50	Arnold P.O.	Weather conditions	45
1/24	**7:15**	4	50	Save Mart	Weather conditions	43
1/24	**11:40**	4	50	Arnold P.O.	Weather conditions	25
1/24	**18:25**	4	54	Arnold P.O.	Weather conditions	60
1/24	**20:20**	4	54	Save Mart	Weather conditions	52
1/24	**21:20**	4	54	Columbia	Weather conditions	42

VII. Service Disruption Summary

DATE	SCHED. TIME	ROUTE	BUS #	LOCATION	REASON	MINUTES DELAYED
1/24	**9:30**	4	442	Arnold P.O.	Weather condtions	40
1/24	**11:00**	1	442	Save Mart	Weather condtions	22
1/24	**11:20**	1	442	Govt Center	Catching up from weather	24
1/24	**6:50**	3	52	West Point	Weather condtions	27
1/24	**8:00**	1	52	Govt Center	Catching up from weather	24
1/24	**7:40**	2	55	Govt Center	Catching up from weather	28
1/24	**8:18**	2	55	Jackson	Catching up from weather	22
1/24	**8:48**	2	55	Govt Center	Catching up from weather	25
1/24	**9:10**	2	55	Mt Ranch	Catching up from weather	18
1/24	**9:23**	2	55	Govt Center	Catching up from weather	22
1/24	**10:23**	2	55	Jackson	Catching up from weather	22
1/24	**11:00**	2	55	Govt Center	Catching up from weather	18
1/25	**6:15**	4	57	Arnold P.O.	Weather condtions	17
1/25	**18:25**	4	56	Arnold P.O.	Weather condtions	17

VII. Service Disruption Summary

DATE	SCHED. TIME	ROUTE	BUS #	LOCATION	REASON	MINUTES DELAYED
1/25	**9:30**	4	442	Arnold P.O.	Weather conditions	26
1/25	**11:00**	1	442	Save Mart	Catching up from weather	20
1/25	**11:20**	1	442	Govt Center	Catching up from weather	20
1/25	**11:45**	1	442	La Contenta	Catching up from weather	18
1/28	**6:15**	4	442	Arnold P.O.	Weather conditions	56
1/28	**9:30**	4	57	Arnold P.O.	Weather conditions	25
1/28	**6:50**	3	52	West Point	Weather conditions	31
1/28	**8:48**	2	55	Govt Center	Waiting for transfers	17
1/29	**18:25**	4	56	Arnold P.O.	Weather conditions	54
1/29	**20:20**	4	56	Save Mart	Weather conditions	35
1/30	**6:15**	4	50	Arnold P.O.	Weather conditions	48
1/30	**13:35**	1	50	La Contenta	Two wheelchairs	19
1/30	**11:38**	1	57	Govt Center	Two wheelchairs	18
1/30	**9:30**	4	442	Arnold P.O.	Weather conditions	23

VII. Service Disruption Summary

DATE	SCHED. TIME	ROUTE	BUS #	LOCATION	REASON	MINUTES DELAYED
1/30	**11:20**	1	442	Govt Center	Catching up from weather	17
1/30	**6:50**	3	52	West Point	Weather conditions	18
1/30	**8:00**	1	52	Govt Center	Catching up from weather	27
1/30	**8:35**	1	52	La Contenta	Catching up from weather	18
1/30	**7:00**	2	55	Railroad Flat	Weather conditions	32
1/30	**7:40**	2	55	Govt Center	Catching up from weather	48
1/30	**8:18**	2	55	Jackson	Catching up from weather	35
1/30	**8:48**	2	55	Govt Center	Catching up from weather	31
1/30	**9:10**	2	55	Mt. Ranch	Catching up from weather	27
1/30	**9:23**	2	55	Govt Center	Catching up from weather	31
1/31	**18:25**	1	442	La Contenta	Deviations	15
1/31	**18:25**	4	57	Arnold P.O.	Weather conditions	65
1/31	**19:04**	4	57	Save Mart	Weather conditions	103

VIII. Fleet Maintenance Report

Identified Concern	Bus	Date Filed	Action Taken	Date Reconsiled	Completed By
Dash lights flashing	442	2-Jan	Replaced alternator	2-Jan	RB
Destination sign not working	442	7-Jan	Replaced drive pawl	8-Jan	RB
Bus lost power on route	51	11-Jan	Bus towed - diagnosed injector problems	Pending	RB
Heater/defroster not fully working	54	11-Jan	Replaced blower motor switch	14-Jan	RB
Left rear outer tire worn	52	14-Jan	Replaced left rear outer tire	14-Jan	RB
Front tires worn	54	17-Jan	Replaced front tires	17-Jan	RB
Power steering leak	56	18-Jan	Replaced power steering pump and hose	18-Jan	RB
Entry door sticking	1135	18-Jan	Replaced entry door gear and motor	25-Jan	RB
Noise from engine compartment	442	22-Jan	Replaced water pump, fan clutch, power steering pump and belt	23-Jan	RB
Front tires worn	50	29-Jan	Replaced front tires	29-Jan	RB
Damaged right rear wheel well	442	29-Jan	Damage caused by tire chains - trimmed fiberglass and replaced mud flap	29-Jan	RB

IX. Wheelchair Lift Use

For the month of: **January 2008**

Date	Vehicle #	Pick up Point	Drop off Point	Pick-up time	Drop-off time	Uses
1/3	56	Lodi	Wallace	1030	1117	1
1/8	57	Lodi	Wallace	1029	1118	1
1/10	56	Lodi	Wallace	1037	1113	1
1/11	56	Lodi	Wallace	1030	1116	1
1/14	56	Lodi	Wallace	1035	1109	1
1/17	56	Lodi	Wallace	1028	1108	1
1/17	54	Murphys	Rodz Grill	1536	1603	1
1/17	57	Rodz Grill	Murphys	1735	1805	1
1/18	57	Lodi	Wallace	1039	1110	1
1/29	56	Lodi	Wallace	1034	1109	1
1/30	57	S.A. Post Office	Senior Center	1144	1151	2
1/30	50	Senior Center	High School St.	1328	1338	2
1/31	57	Lodi	Wallace	1029	1119	1
1/31	442	Bear Mt. Apts.	Dr. Oliver	1446	1509	1
1/31	55	Dr. Oliver	Bear Mt. Apts.	1655	1720	1